accelerator park

PHASE 2 ■ SOUTH CAMBRIDGE ■ CB22 3FG







Life Science Buildings 20,000 - 86,300 Sq Ft Coming Soon



Oxford & Cambridge Arc

Accelerator Park is located in Sawston at the heart of the established biotech cluster approximately 7 miles south from Cambridge city centre. The research establishments at Babraham Campus, Wellcome Genome Campus and Cambridge Biomedical Campus are all close by and the area is home to numerous life science and technology companies.



Generates £110bn to the UK economy each year



An additional 1.1 million new jobs by 2050



4,500 businesses currently trading



42,000 students attend the Oxford & Cambridge universities



The arc has undergone economic growth of 25% over the last decade



Innovation and talent to develop ground-breaking new technologies



Local Occupiers

Accelerator Park recognises the diverse occupational needs of businesses in Cambridge and the surrounding region. This prime location boasts a vibrant blend of both global brands and local technology-based companies. The park has been designed to foster collaboration among

Telensa

PULPEX.

UNIVERSITY OF CAMBRIDGE











Pulpex is delighted to have an engaged Landlord who wants to collaborate with occupiers to enhance and redevelop Accelerator Park, Sawston into an up-andcoming premier business location.

As we continue to grow and develop its technology, Pulpex looks forward to continuing its fruitful collaboration for many years to come.

Scott Winston, CEO Pulpex



Being part of the Accelerator Park has enabled Echion Technologies to develop our business and establish impressive headquarters for our ongoing R&D and constructive advice and assistance.

They are committed to enhancing and redeveloping the Accelerator Park, and we look forward to seeing the further development of this premier business location

Sarah Stevenson, COO **Echion technologies**




Cambridge FC proudly acknowledges the generous sponsorship from Accelerator Park/Canmoor, to support the Club as it transitions to its new ground and training

at Sawston, as well as with it's community engagement efforts. reflecting shared values of teamwork, dedication and community spirit.

General Manager Cambridge City FC










Sustainability at the heart of everything we do

ne development is to benefit from the following sustainability credentials:













SITE PLAN KEY:

Accommodation

The site comprises a modern end of terrace business units

Unit 1

	SQ FT (GIA)	SQ M (GIA)
Warehouse	20,160	1,873
GF Office	4,910	456
FF Office	4,674	434
SUB-TOTAL	29,744	2,763
FF Extension	4,819	448
TOTAL	34,563	3,211

Unit 2 & Unit 3

SQ FT (GIA)	SQ M (GIA)
12,506	1,162
3,809	354
3,574	332
19,889	1,848
3,017	280
22,906	2,128

SQ FT (GIA)	SQ M (GIA)
15,966	1,483
5,075	472
4,838	449
25,879	2,404
2,958	275
28,837	2,679



 \bigcirc

KG

50KN/M2

CAT A OFFICE **SPECIFICATION**



EAVES HEIGHT



POWER 280 KVA

2 LEVEL ACCESS

LOADING DOORS



55 CAR PARKING FLOOR LOADING **SPACES**



EPC A

CAPPED GAS. **ELECTRICITY &** WATER SUPPLIES



10 EV CHARGING







40 CYCLE SPACES



CAT A OFFICE **SPECIFICATION**





EAVES HEIGHT





50 KN/M2 FLOOR LOADING





CAPPED GAS. **ELECTRICITY & WATER SUPPLIES**

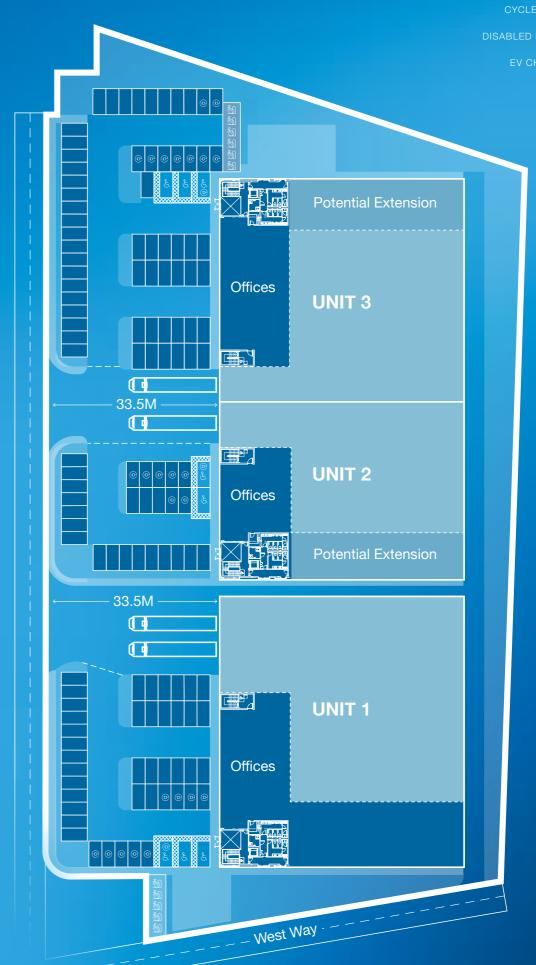
UNIT 2 - 8 EV CHARGING UNIT 3 - 10 EV CHARGING




EPC A UNIT 3 - 20 CYCLE SPACES

UNIT 2 - 20 CYCLE SPACES

(\Rightarrow)





Time well spent at Accelerator Park















Surrounded By Excellence

Accelerator Park, just 7 miles south of Cambridge city center in Sawston, benefits from excellent road connections via the A505, providing access to major routes like the M11, A11, A1(M), and A14. Nearby, Great Shelford and Whittlesford Parkway villages offer convenient mainline rail connections to Cambridge/London Liverpool Street line. Frequent services from Cambridge City railway station connect to London's Kings Cross Station.

The upcoming Cambridge South East Transport (CSET) link, running adjacent to the park, will further improve connectivity, creating additional connections between the A11 and central Cambridge. The surrounding area is also undergoing rejuvenation with the construction of the new Cambridge City Football stadium, promising additional opportunities for conferences and cafes.

ROAD=

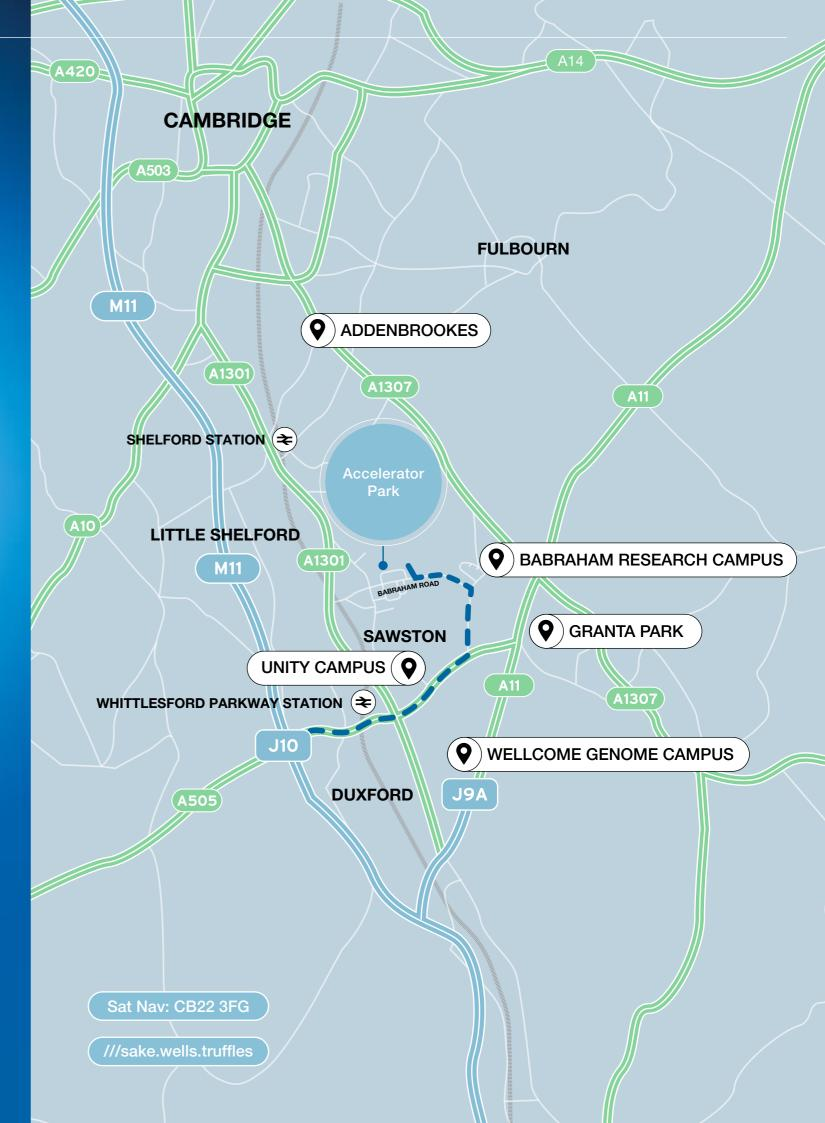
Location	Miles
A11	3.8
M11 J10	5.3
A1(M)	23.5
Cambridge	8
Stevenage	29.5
Central London	57

AIRP TRTS

Location	Miles
Cambridge	9.9
Stansted	23.6
Luton	38.8
London City	50.7
Heathrow	70.1

RAILWAY

Location	Mins (From Cambridge)	
Great Shalford	Ę	
Cambridge North	3	
Royston	20	
Stevenage	41	
Kings Cross	48	



accelerator park

PHASE 2 ■ SOUTH CAMBRIDGE ■ CB22 3FG





Joint agents: Landlord:



Max Bryan max.bryan@bidwells.co.uk 07793 808 114

Walter Scott walter.scott@bidwells.co.uk 07918 081 533

DTRE

Jamie Green jamie.green@dtre.com 07776 161 534

Sam Cooper sam.cooper@dtre.com 07880 585 950



Sam Walker swalker@canmoor.com 07770 857 960

> Fergus Haig fhaig@canmoor.com 07562 946 290

Misrepresentation Act: Whilst all the information in these particulars is believed to be correct, neither the agent nor their clients guarantee its accuracy nor is it intended to form any part of any contract. All areas quoted are approximate. July 2024. Designed by cormackadvertising com